THE DENTAL SOLUTIONS COMPANY™



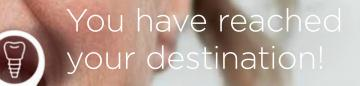
# Let us guide you to the perfect position

CEREC Guide 3 and Dentsply Sirona Digital Implant Workflow

dentsplysirona.com/CEREC

# CEREC Guide 3 for

Astra Tech Ankylos Implant System Xive



# Dentsply Sirona Digital Implant Workflow

From data capturing, planning and guided surgery to the final restorative solution, with the digital implant workflow from Dentsply Sirona you have all the support you need to save time, grow your business and provide your patients with the best possible care. At each step of the workflow, Dentsply Sirona gives you the possibility to freely choose what fits your needs best. For better, safer and faster implant treatment.



Data

Capturing



Restorative and

Implant Planning



Guided

Surgery



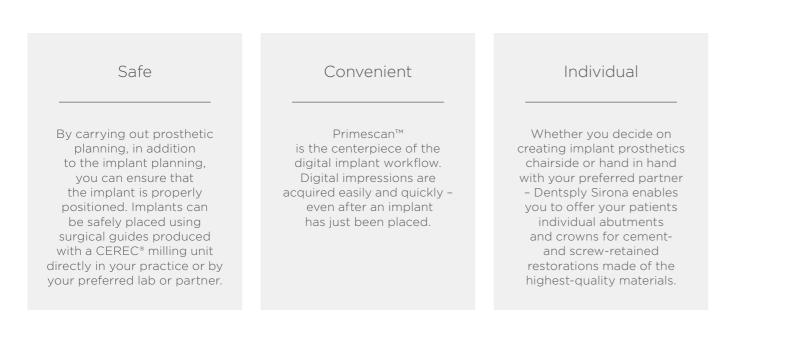
Prosthetic

Design



Finalization





Digital

Impression

"The most important thing for me in implant dentistry is predictability. With the fully-integrated and entirely validated digital implant workflow by Dentsply Sirona, I can be 100% sure to achieve the best possible results for my patients every single time."

Dr. Carlos Repullo BDS, DipImpDent RCS (UK), Seville, Spain 02 | 03



"I do not compromise when it comes to clinical safety and patient comfort. The CEREC Guide 3 offers a high degree of precision and a seamless in-office workflow when placing Dentsply Sirona Implants. My patients love the price tag and turnaround time while I retain complete control over the process. It's a no-brainer."

> Sarah Jockin DDS, Tampa, FL, USA

# Data Capturing

## Reliable data is the basis of implant treatments

For a reliable diagnosis it is key to have a complete view of the given situation. For this purpose, the first step is to take a CBCT scan to receive critical information about the bone structure and the anatomical situation. The Primescan scan provides data about the soft tissue and serves as a basis for the prosthetic proposal. That is the premise for prosthetic-oriented implant planning, to assure maximal clinical safety and an optimal esthetic outcome.

# Dentsply Sirona's Axeos or Orthophos 3D...

With Dentsply Sirona Imaging Solutions you trust in experience that has delivered effective and safe solutions for more than 125 years. Our technology provides unparalleled diagnostic image quality at the lowest necessary dose, while being intuitive and easy to use.




#### Axeos

Axeos - the 2D/3D specialist system with a large FoV and high image quality for practices with a broad treatment offering. Developed together with dentists and clinicians, Axeos provides the fullest range of functions out of all of the Dentsply Sirona extraoral X-ray systems. In addition to excellent image quality and tailor-made 3D volume sizes (Ø 5x5.5 to Ø 17x13), the device is fully optimized for enhanced patient comfort. Axeos not only provides quality in performance and comfort, but also with its award winning design, thanks to the integrated bite block accessory cabinet and ambient light.



## ... and Primescan

With the new intraoral scanner Primescan you have the perfect starting point into digital dentistry. Its outstanding scan speed and accuracy ensure implants and edentulous areas are scanned faster and more precise than ever before.



#### Looking for an alternative intraoral scanner?

In addition to the new superstar Primescan, Omnicam® offers you proven reliability. With more than 7 million scans per year, Omnicam is one of the most widely used scanners on the market. Thanks to its small size, it is particularly easy to handle, scans powder-free and in color. For six years, it has impressed users worldwide and is always up to date thanks to continuous software updates.



3. Guided Surgery

#### Benefits of data capturing with Dentsply Sirona

- Fast and accurate digital impressions
- Enables prosthetic-oriented implant planning and surgery for a safe and predictable treatment outcome
- Versatile 2D/3D X-Ray system with outstanding image quality and ease of use

# Restorative and Implant Planning

# Plan with prosthetics in mind

The prosthetic situation can be taken into account early in the implant planning process. This prosthetic-oriented implant planning ensures the implant is planned precisely with the final prosthetics in mind for an optimal clinical and esthetic outcome. Implantation is not only safer, thanks to directly visible surgical conditions, but also provides a minimally invasive solution.

1 Implant planning in SICAT Implant Software 2 Design of CEREC Guide 3 in CEREC Software

**3** Production of CEREC Guide 3 with CEREC milling unit

# SICAT Implant Software...

Whether you are an advanced implantologist or just getting started, SICAT Implant guides you through the implant planning process with its clear navigation and planning steps towards a safe and successful case outcome. Since all important information, such as anatomical structures, bone quality and prosthetic requirements, can be seen at a glance, the implant can be positioned in the best-possible location.



#### Looking for an alternative route for implant planning?

mySimplant planning service is the outsourced way to receive a plan of the implant surgery without the need to purchase a planning software. When the planning proposal has been designed, it is sent back to the dentist for validation and approval. If desired, the Simplant Surgical Guide is then produced by Dentsply Sirona and sent to the dentist. Also SICAT offers a planning service: with the SICAT Clinical Assist, you will receive a planning proposal for your implant case and approve the case digitally.



# ... and CEREC Guide 3

When the implant planning is done, the CEREC Software automatically calculates a proposal of the surgical guide that can be adapted if needed. CEREC Guide 3 enables you to place the premium implant systems, Ankylos<sup>®</sup>, Astra Tech Implant System<sup>®</sup> EV and Xive<sup>®</sup>, from Dentsply Sirona Implants fully guided, which ensures the highest degree of clinical safety. Thereby, it can be produced quickly and easily within your practice in less than an hour's time, and at very low cost.

#### Looking for a surgical guide for more complex cases?

SICAT and Simplant both offer you various guide solutions for single or multiple implants and in addition to tooth-supported cases also a solution for mucosa-supported cases. You can order your SICAT Guide directly via SICAT Implant for many different implant systems. With each SICAT order, your planning data is cross-checked. In the mySimplant Planning Service you can easily prepare a treatment plan and Dentsply Sirona produces the Simplant Surgical Guide for you.



3. Guided Surgery

#### Benefits of Restorative and implant planning with Dentsply Sirona

- Easy and precise planning
- Fast chairside production at a low cost
- Higher patient treatment acceptance due to increased communication with the support of 3D visualization



# Guided Surgery

## Place implants safely and precisely

At Dentsply Sirona we develop, supply and support implant solutions for every clinical situation. Our offer includes three premium implant systems that are aimed to help you reach even better results in implant dentistry. Together with CEREC Guide 3, you can offer your patients outstanding precision and clinical safety.

## Dentsply Sirona Implants...

Backed by expertise, world-renowned science and decades of experience, the three premium implant systems, Ankylos, Astra Tech Implant System and Xive, all provide life-long function and esthetics. They are manufactured with extreme precision to ensure a consistent and pristine quality, and come with a lifetime warranty on the titanium clinical components.



#### Make your choice

Whether an internal conical or internal flat-to-flat implant-abutment connection, our well-documented, world-class implant systems, Ankylos, Astra Tech Implant System and Xive have their own unique benefits and deliver exceptional, long-term, esthetic results.



## ... and CEREC Guide 3

With Dentsply Sirona Implants, using CEREC Guide 3, you can work with the security of a precise "fully guided" procedure. This means all surgical steps, from soft-tissue punch to implant insertion, are performed with the guide in place. "The Sleeve-on-Drill" system by Dentsply Sirona Implants replaces the drill keys otherwise used in guided surgery. The pre-mounted guiding sleeves save you an assisting hand and ensure the precise transfer of the planned implant procedure to the real surgery. No freehand surgery can match this accuracy.

### Ankylos

Ankylos is the engineered solution for all clinical indications with its predictable, natural esthetics.

#### Astra Tech Implant System

Astra Tech Implant System offers surgical simplicity, accuracy and restorative ease.

Xive

Xive is a smart. intuitive and flexible flat-to-flat implant system offering superior primary stability.

#### You are interested in guided surgery with CEREC, but are using a different implant system?

CEREC Guide 2 surgical guide is the right choice if you decide to work with: Astra Tech Implant System Facilitate™ (for OsseoSpeed® TX Implants), Straumann® Guided Surgery Kit, Branemark® System Guided Surgery Kit, NobelReplace® Straight Guided Surgery Kit, NobelActive® Guided Surgery Kit (drills for WP and 6.0 implants are not supported), Biomet 3i Navigator® (parallel walled implants only), Camlog® Guide System (for Camlog Scew-Line and Conelog Implants, not for 3.3 mm implants)


CEREC Guide 2 can be produced fast and inexpensive within your practice using SICAT Implant Software, CEREC Software and a CEREC milling unit.

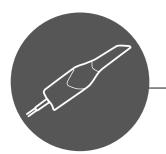


#### Benefits of guided surgery with Dentsply Sirona Implants and CEREC Guide 3

- Precise transfer of the planned implant procedure to the real surgerv
- Fully-guided implant placement for the highest degree of clinical safety
- Most commonly used implant sizes and lengths are covered







Digital Impression





Prosthetic Design

Finalization

# **Restorative Solutions**

# Start with Primescan

With Primescan you can immediately begin scanning your newly placed implant during surgery, saving valuable time and providing a seamless experience for your patient. No matter how you would like to design your workflows: Primescan is the enabler for most efficient digital workflows - both inside your practice as well as with your preferred partners.







Chairside

See pages 12 | 13

### Clinic-to-Laboratory with Atlantis

See pages 14 | 15

### Clinic-to-Laboratory with inLab

See pages 14 | 15

# Chairside

# Final restorations in just a single visit


During the prosthetic process, CEREC allows users to work with a wide range of materials and is compatible with a variety of different implant systems. The result is customized abutments and crowns made of the highest-quality materials. With the introduction of CEREC Zirconia meso, you can also quickly treat the implant with a screw-retained crown on CEREC TiBase, demonstrating the highest degree of gingival biocompatibility.





### 1 Scanning

CEREC Primescan has the ability to make digital impressions of newly placed implants, saving patients the unpleasant experience associated with impression trays. The virtual 3D model is calculated based on the intraoral scan of the scanbody, the adjacent teeth and the gingiva. Taking all this information into account, the software automatically recognizes the three-dimensional position of the implant.



### 2 Designing

The CEREC Software then analyzes the entire scan, using it to generate outstanding restoration proposals. The emergence profile can thereby be adapted according to individual requirements. Thus, customized abutments and crowns can easily be designed in no time.



### 3 Milling/Grinding

The CEREC Primemill® and CEREC Software are a perfect match, making it possible to produce temporary or final restorations easily and within just a few minutes – without the need for manual adjustments. Depending on the indication, a wide range of materials can be used in this process.

#### Benefits

- Individual prosthetics with customized abutment and crown or screw-retained crown
- Fewer treatment sessions due to the possibility of implant treatment directly following the surgery



#### 4 Finalization

To finalize the process, the world's smallest and fastest sintering furnace, CEREC SpeedFire®, can sinter screw-retained crowns or abutments made of zirconia in approximately 24 minutes. The CEREC SpeedFire now comes with an updated design in black and white and new pre-heating function.



Finalization

# Clinic-to-Laboratory

# Your solution to team up with the best partners

Dentsply Sirona also offers a convenient solution throughout all steps of the workflow when you would like to collaborate with well-established partners. This allows for flexible treatment strategies when handling challenging and complex cases. Depending on your patients' individual needs, you have various manufacturing options for your implant restorations. This not only saves valuable time, but does so without creating the need to invest in additional software or equipment.







### 2a Restorative Design and Manufacturing

The order is initiated by the dentist directly in the Connect Case Center and sent to Dentsply Sirona central production for Atlantis solutions. A design proposal is sent to the dentist and dental technician to review, discuss and approve. Atlantis abutments, crowns or digital files are available for both cement- and screw-retained restorations. The crown can also be finalized using Atlantis Core File and inLab Software.



#### **3a** Final Restoration

Atlantis abutments and crowns are produced by Dentsply Sirona using a state-of-the-art milling process. The design of Atlantis patient-specific solutions is based on the anatomy and clinical situation of each patient, truly mimicking natural tooth function and appearance. Atlantis solutions are backed by a comprehensive warranty\* for added peace of mind. The crown can also be milled using an inLab milling machine and sintered using inFire HTC speed.



1 Scanning



## Lab Option – Seamless connection to your dental laboratory for perfect results

- 10 million (10 million)	Others, Tarranati	
Contract of the local division of the local		
	Office and the second s	
	1	
and a second		
	Server 1	
	Contract of the local distribution of the lo	
	1	
	Contraction .	
	Comments of the local division of the local	
		100 million (100 million)
	Thomas in Long	
	and the state of t	

### **2b** Data Transfer via Connect

The 3D model is uploaded to the Connect Case Center in seconds and the digital order sheet is completed. Your preferred laboratory is then selected and the order data transmitted.

NEW: With the Connect Case Center Inbox. your lab can now use its usual software and still have full access to the patient case.

Whether Primescan or Omnicam - each device comes with a free license that you can make available to your lab.



### **3b** Restorative Design and Manufacturing

With the inLab system, your dental technician can provide you with high-quality veneered zirconia abutments or screw-retained crowns from fullcontour zirconia. Additionally, it is possible with inLab to produce custommade one-piece titanium abutments, leading to implant supported prostheses that are even more closely matched to the individual needs of the patient.



Finalization

#### Benefits

- Precise and rapid procedure by simply sending the digital impression to your preferred dental laboratory or to Dentsply Sirona
- Access to world-class design and manufacturing technology for all your implant cases

- \* Subject to the terms and conditions of the Atlantis warranty.

# Wide Range of Materials

## Find the perfect material for your indication

CEREC allows users to work with a wide range of materials and is compatible with many different implant systems. You can use silicate, zirconium oxide and hybrid ceramics with a variety of applications from Dentsply Sirona and other well-known manufacturers. The result: customized abutments and crowns made of the highest-quality materials.



### CEREC Zirconia meso – For screw-retained zirconia crowns in a single visit

- Fully anatomical zirconia guarantees high strength without the risk of chipping
- Kind to the gingiva thanks to the highest degree of biocompatibility and extraoral adhesion – thereby avoiding irritation or even inflammation of the mucous membrane
- Precise fit and correct occlusion due to enlarged milling and subsequent dense sintering

kuraray Noritabe

3M



### inCoris ZI meso – For customized zirconia abutments in a single visit

- Improved apposition on the gingiva
- Veneering with individual crown made of e.g. Celtra Duo or CEREC Blocs C PC
- Fits on all TiBase



#### CEREC Blocs or Celtra Duo – Perfect solutions for implant based crowns

- Proven high strength regardless of processing pathway
- Lifelike esthetics
  - Excellent shade matching



**COLTENE** 

### CEREC certified material partners

VITA

For even greater individuality, you also have access to our material partners' materials when making provisional and final implant restorations.

#### Benefits

- Specific emergence profile for each patient
  Zirconia's high biocompatibility with the oral mucosa enables the gingiva to reattach itself faster to the restoration compared to other materials
- CEREC TiBase can be used for abutments and provisional or final screw-retained crowns and are compatible with the most common implant systems

#### CEREC TiBase - The perfect connection

- Basis for two-part customized abutments
- Available for different implant systems and diameters
- Provided in a set complete with an abutment screw

#### CEREC TiBase are available for the following implant systems

Implant system		Platform
Dentsply Sirona	Astra Tech Implant EV	3.0 3.6 4.2 4.8 5.4
	Astra Tech OsseoSpeed TX	3.5/4.0 4.5/5.0
	Ankylos	C/X
	Frialit/Xive	3.4
		3.8
		4.5
		5.5
BioHorizons	Internal connection	3.0
		3.5
		4.5
		5.7
Biomet 3i	External hex	3.4
		4.1
		5.0
	Certain®	3.4
		4.1
		5.0

All trademarks, company names and implant designs are the property of their respective owners.

### Looking for titanium bases for a different implant system?

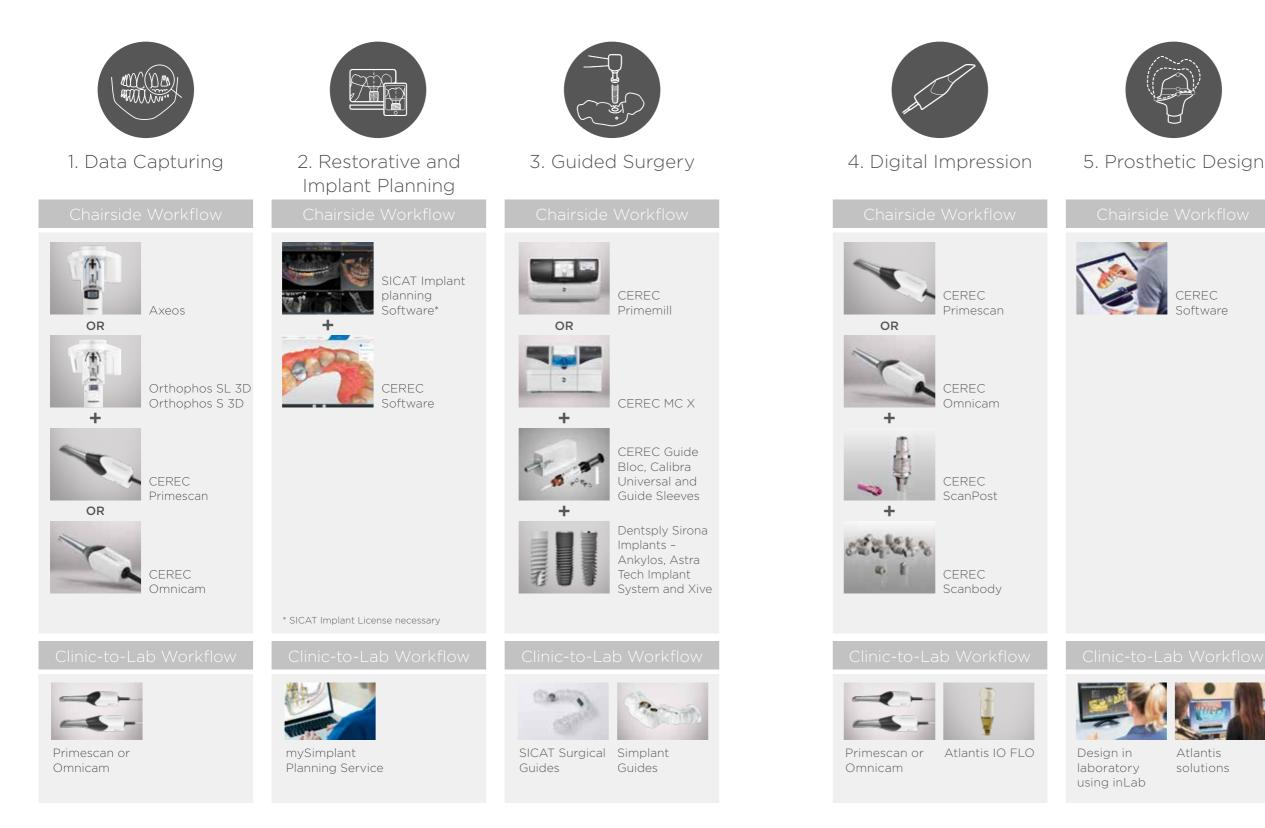
In addition to CEREC TiBase, there are original titanium bases available for implant systems from Camlog, MIS and Straumann by the respective manufacturers.



Implant system		Platform
Medentika	Medentika Implant	3.5-5.0
Nobel Biocare	Trilobe connection	NP
		RP
		WP
		6.0
	Conical connection	NP
		RP
	Branemark®	NP
		RP
Osstem (USA: Hiossen)	Osstem TS	Mini
		Regular
Straumann	Tissue Level	RN (4.8mm)
		WN (6.5 mm)
	Bone Level	NC (3.3mm)
		RC (4.1mm/4.8mm)
Thommen Medical	Element, contact	3.5
		4.0
		4.5
		5.0
		6.0
Zimmer	Tapered screw vent	3.5
		4.5
		5.7

# Summary of Products

This overview guides you through the product options that can be used within the Dentsply Sirona digital implant workflow. Each column represents one of the steps in the process and shows which products you will need in order to complete the step, whether you choose the chairside workflow with CEREC or decide on an alternate option.





CEREC Software



6. Finalization

# CEREC milling unit + Material of your choice CEREC TiBase Optional: CEREC SpeedFire\*\* \*\*Depending on material



Atlantis solutions



Atlantis world-class manufacturing using inLab



Manufacturing in laboratory

#### **Procedural Solutions**

Preventive Restorative Orthodontics Endodontics Implants Prosthetics

#### **Enabling Technologies**

CAD/CAM Imaging Treatment Centers Instruments



#### **Dentsply Sirona**

Sirona Dental Systems GmbH Fabrikstraße 31, 64625 Bensheim, Germany dentsplysirona.com

THE DENTAL SOLUTIONS COMPANY™